

# RESEARCH ARTICLE

**Open Access** 

# Long-term tolerability and maintenance of therapeutic response to sodium oxybate in an open-label extension study in patients with fibromyalgia

Michael Spaeth<sup>1,6\*</sup>, Cayetano Alegre<sup>2</sup>, Serge Perrot<sup>3</sup>, Youyu Grace Wang<sup>4</sup>, Diane R Guinta<sup>4</sup>, Sarah Alvarez-Horine<sup>4</sup>, Irwin Jon Russell<sup>5</sup> and the Sodium Oxybate Fibromyalgia Study Group

# **Abstract**

**Introduction:** The long-term safety and therapeutic response of sodium oxybate (SXB) in fibromyalgia syndrome (FM) patients were assessed for a combined period of up to 1 year in a prospective, multicenter, open-label, extension study in patients completing 1 of 2 phase 3 randomized, double-blind, controlled, 14-week trials that examined the efficacy and safety of SXB 4.5 g, SXB 6 g, and placebo for treatment of FM.

**Methods:** This extension study comprised an additional 38 weeks of treatment and was carried out at 130 clinical sites in 7 countries. Initial entry criteria for the previous 2 double-blind clinical trials required that patients aged ≥ 18 years met the American College of Rheumatology 1990 criteria for FM, had a body mass index (BMI) < 40 kg/m², and had a score ≥ 50 on a 100-mm pain visual analog scale (VAS) at baseline. All patients began treatment in the extension study with SXB 4.5 g/night (administered in 2 equally divided doses) for at least 1 week, followed by possible serial 1.5 g/night dose increases to 9 g/night (maximum) or reductions to 4.5 g/night (minimum).

**Results:** Of the 560 FM patients enrolled in this extension study, 319 (57.0%) completed the study. The main reason for early discontinuation was adverse events (AEs; 23.0% of patients). Patients were primarily middle-aged (mean  $46.9 \pm 10.8$  years), female (91.1%), white (91.4%), with a mean duration of FM symptoms of  $9.9 \pm 8.7$  years. Serious AEs were experienced by 3.6% of patients. The most frequently reported AEs (incidence  $\geq 5\%$  at any dose or overall) were nausea, headache, dizziness, nasopharyngitis, vomiting, sinusitis, diarrhea, anxiety, insomnia, influenza, somnolence, upper respiratory tract infection, muscle spasms, urinary tract infection, and gastroenteritis viral. Maintenance of SXB therapeutic response was demonstrated with continued improvement from controlled-study baseline in pain VAS, Fibromyalgia Impact Questionnaire (FIQ) total scores, and other measures. Responder analyses showed that 68.8% of patients achieved  $\geq$  30% reduction in pain VAS and 69.7% achieved  $\geq$  30% reduction in FIQ total score at study endpoint.

**Conclusions:** The long-term safety profile of SXB in FM patients was similar to that in the previously reported controlled clinical trials. Improvement in pain and other FM clinical domains was maintained during long-term use.

Trial registration: ClinicalTrials.gov NCT00423605.

<sup>6</sup>Leitender Arzt Rheumatologie, Spital Linth, 8730 Uznach, Switzerland Full list of author information is available at the end of the article



<sup>\*</sup> Correspondence: dr.spaeth@mac.com

<sup>&</sup>lt;sup>1</sup>Rheumatologische Schwerpunktpraxis, Bahnhofstrasse 95, 82166 Graefelfing, Munich, Germany

#### Introduction

Fibromyalgia syndrome (FM) is a multidimensional disorder with many clinical manifestations. Consequently, it has been challenging to characterize its etiology and to identify a single treatment that addresses all of its manifestations. The 1990 American College of Rheumatology (ACR) criteria for FM focused on chronic widespread pain and tenderness at 11 or more of 18 tender points [1]. By design, the recent 2010 ACR diagnostic criteria integrated widespread pain with other important clinical domains [2] and abandoned tender-point examination. The 2010 ACR criteria identify combinations of clinical features, including chronic widespread pain, sleep disturbance, fatigue, and dyscognition [2-6]. The move to involve domains other than pain in these criteria is in line with the 2009 OMERACT (Outcome Measures in Rheumatoid Arthritis Clinical Trials) international guidelines for important research domains in fibromyalgia studies [7,8], which also included low pain threshold (allodynia), psychological factors (anxiety and depression) and physical function. Additionally, OMERACT worked with physicians and FM patients to develop consensus regarding core symptom domains that should be assessed in FM clinical trials, and screening tools have also been developed with the same methodology [9]. These core domains include pain, tenderness, sleep disturbance, fatigue, patient global assessment, and multidimensional function [7,8].

Only a few medications have demonstrated efficacy relative to placebo in reducing pain, but none have shown efficacy across all outcomes including functional impairment, fatigue, sleep disturbance and quality of life (QoL). The United States (US) Food and Drug Administration approved pregabalin, duloxetine, and milnacipran for the treatment of FM [10-12] based on randomized clinical trials lasting up to six months. Extension studies of all three drugs have further suggested that long-term tolerability and efficacy are consistent with that observed in the clinical trials [13-17]. Amitriptyline has been widely prescribed for FM and is recommended across existing FM treatment guidelines [18] but it was never formally evaluated by US or European Union (EU) regulators for FM. While a recent meta-analysis suggested that amitriptyline was superior to duloxetine and milnacipran in improving pain, sleep disturbances, fatigue and QoL in FM at minimum dosages of 10 and 50 mg/day, the methodological quality of the amitriptyline studies was considered poor [19], and tachyphylaxis has been reported to arise in less than three months [19,20]. Furthermore, meta-analyses of currently approved medications have shown only modest efficacy for pain and have not shown efficacy on other domains [19,21,22], and population studies have not demonstrated that FM medications have had any meaningful effect on outcomes over time [23].

Sodium oxybate (SXB) is the sodium salt of γ-hydroxybutyrate (GHB), an endogenous metabolite of γ-aminobutyric acid (GABA) with central nervous system (CNS) depressant properties. As an oral solution, SXB (Xyrem®) is approved in the US, the EU and Canada for treating cataplexy and various symptoms in patients with narcolepsy [24-26]. SXB taken orally (Alcover®) is approved in the EU for treatment of alcohol withdrawal and, as an intravenous adjuvant (Gamma-OH™, Somsanit®), is also approved as a sedating anesthetic. Because of its ability to modify sleep in narcolepsy, the effects of SXB on sleep physiology have been studied. SXB increased slow-wave sleep (SWS) and reduced sleep fragmentation in patients with narcolepsy [27,28]. A phase 2 study in FM patients reported that treatment for eight weeks with SXB 4.5 and 6 g/night decreased rapid eye movement (REM) sleep and improved morning fatigue, and that the 6-g dose also improved afternoon, evening, and overall fatigue; reduced wakefulness after sleep onset; and increased SWS and total non-REM sleep compared with placebo [29]. In the past few years, SXB has been evaluated in several placebo-controlled clinical trials for the treatment of FM [30-33]; however, it is not approved for this indication in the US, the EU, or in Canada.

Beneficial effects of SXB in the treatment of FM were demonstrated in two 14-week, phase 3, multicenter, placebo-controlled studies with 548 and 573 patients, respectively [32,33]. In these trials, patients were given SXB 4.5 or 6 g/night or placebo in two doses (at bedtime and 2.5 to 4 hours later). SXB was shown to be effective for two primary clinically relevant efficacy endpoints: pain severity, defined as the proportion of patients achieving ≥30% reduction on the pain visual analog scale (VAS) from baseline to week 14; and functionality, defined as the proportion of patients achieving ≥30% reduction in the Fibromyalgia Impact Questionnaire (FIQ) total score from baseline to week 14. A 30% reduction in pain is recommended as a clinically relevant outcome in chronic pain trials [34], and a 14% change on the FIQ is considered clinically relevant [35]. Improvements in patient-reported outcomes of fatigue, patient global impression of change (PGI-c), 36-item Short Form Health Survey (SF-36) physical component summary (PCS), and Jenkins Sleep Scale (for sleep quality) were also demonstrated.

The adverse-event (AE) profiles observed with SXB in these studies were similar to those reported with SXB in patients with narcolepsy [24]. There were no deaths, and the most common AEs in SXB-treated patients, with an incidence ≥5% and twice that of placebo in both studies, were nausea, dizziness, vomiting, and anxiety [32,33].

Given the chronic nature of FM, it is important to evaluate the long-term safety of SXB in patients with FM and to address questions about the duration of therapeutic response. The current open-label extension study was

designed to assess the long-term safety and therapeutic response of SXB for a combined period of up to one year in patients completing the phase 3 placebo-controlled trials of SXB (14 weeks double-blind plus 38 weeks open-label extension study treatment) [32,33]. The long-term effects of SXB on QoL and daytime fatigue in patients with FM were also assessed.

#### **Methods**

# Study design and patient selection

This prospective, multicenter, open-label extension study of SXB for the treatment of FM was carried out at 130 sites (106 sites in the US, 7 in Germany, 6 in France, 6 in Spain, 3 in the United Kingdom, and 1 each in The Netherlands and Italy) between January 2007 and January 2010. The study was approved by the following institutional review boards (IRBs) or ethics committees: Quorum Review IRB (Seattle, WA, USA); The University of Texas Health Science Center IRB (San Antonio, TX, USA), Western IRB (Olympia, WA, USA), Research Development and Administration IRB (Portland, OR, USA), Riverside Research Ethics Committee (London, UK), Hospital General Gregorio Marañón Ethics Committee (Madrid, Spain), Bayerische Landesärztekammer Ethics Committee (Munich, Germany), Azienda Ospedaliero-Universitaria Pisana Ethics Committee (Rome, Italy), Medisch Spectrum Twente Ethics Committee (Enschede, The Netherlands), and Hôpital Hôtel-Dieu Ethics Committee (Paris, France). Each patient provided informed consent prior to study initiation. The study was conducted in accordance with the Declaration of Helsinki and Good Clinical Practice Guidelines.

Patients with FM who completed either of the two phase 3, placebo-controlled, double-blind, 14-week trials (studies 06-008 [32] and 06-009 [33]) evaluating the efficacy and safety of SXB 4.5 g/night and SXB 6 g/night were eligible to enroll in this open-label extension study designed to assess the long-term safety and maintenance of efficacy of SXB. Within seven days of completing the phase 3 double-blind clinical trial, patients were enrolled in the extension study to receive up to 38 additional weeks of treatment, followed by two weeks of post-treatment follow-up. The total combined duration of treatment (double-blind phase and open-label extension) was up to 52 weeks. For consistency in this analysis, weeks of therapy are numbered to reflect the total combined exposure: weeks 1 to 14 were the phase 3 double-blind period, and 'baseline' refers to the baseline at the start of the double-blind period.

# **Treatments**

Regardless of their prior allocation and SXB dose during phase 3 double-blind treatment, all patients entering the long-term extension were initiated on SXB 4.5 g/night, administered in two equally divided doses and remained

at that dose level for at least one week. Subsequent dosage increases to achieve therapeutic response were permitted in increments of 1.5 g/night at intervals of at least one week, to a maximum dose of SXB 9 g/night. Dosage reductions to address safety and tolerability were permitted in multiples of 1.5 g/night at intervals of any duration, to a minimum dose of SXB 4.5 g/night. Patients unable to tolerate SXB 4.5 g/night were discontinued from the study. Individual dose titration was based on the investigator's impression of clinical effect and tolerability.

# Safety evaluations

The safety population consisted of all patients who received at least one dose of SXB. Safety was assessed by the incidence of AEs including serious AEs (SAEs), clinical laboratory values, suicidality and depression assessments, electrocardiograms, vital signs and physical examination findings, including body weight. All observed or spontaneously reported treatment-emergent AEs were assessed by prespecified criteria for severity and seriousness, and recorded, along with findings from physical examinations, including vital signs and a 12-lead electrocardiogram (obtained at week 52 of the combined double-blind and extension periods). AEs were coded by the Medical Dictionary for Regulatory Activities (MedDRA, Version 9.1). To assess risk of suicidality and occurrence of major depression, portions of the Mini-International Neuropsychiatric Interview (MINI) [36] were administered at prespecified time points, as was the Beck Depression Inventory version II (BDI-II) [37], in accordance with recommendations from IMMPACT (Initiatives on Methods, Measurement, and Pain Assessment in Clinical Trials) [34].

#### Clinical evaluations

Clinical evaluations included overall pain severity, assessed by a pain VAS, and fatigue, also assessed by a VAS; both were administered every evening in an electronic diary. The VAS was a 5-cm line, with measurements converted to the equivalent of a 100-mm VAS for analysis (0 = no pain/fatigue to 100 = worst imaginable pain/fatigue). The mean changes in VAS scores from double-blind baseline values for pain and fatigue were determined weekly in the extension study from weeks 14 to 26, and monthly from weeks 30 to 50; week 52 was also assessed. The proportions of patients who achieved ≥30% and ≥50% reductions in overall pain VAS from baseline to extensionstudy endpoint were also determined in accordance with recommendations for chronic-pain trials [34]. The FIQ [38], PGI-c, and clinical global impression of change (CGI-c) [39] were performed at weeks 16, 18 and 22, and at the monthly visits during weeks 26 to 52. The FIQ, which is a patient self-report questionnaire that evaluates the impact of FM on daily life, has 10 subscales (physical impairment, did not feel good, work missed, difficulty with work, pain, fatigue, tired upon awakening, stiffness, anxiety and depression). The score for each subscale ranges from 0 to 10. An FIQ total score is the sum of the scores from the 10 subscales and it ranges from 0 to 100, with higher scores indicating greater impact of FM on functioning; a decrease in score demonstrates improvement. The proportion of patients who achieved ≥30% reduction in FIQ total score from double-blind baseline to extension-study endpoint was also determined. The PGI-c asked patients to rate their FM since they started blinded SXB treatment on a 7-point scale (very much better, much better, a little better, no change, a little worse, much worse, and very much worse); thus, there was no baseline assessment for this endpoint. Responders for PGI-c were characterized by the proportion of patients who reported their FM as 'very much better' or 'much better.' The CGI-c was the investigator's assessment of change from baseline in the patient's overall FM condition; the CGI-c was analyzed as the proportion of patients rated by the investigator as 'very much improved' or 'much improved.' The SF-36 [40] assessed the patient's QoL at weeks 18, 38, and 52; an increase in score indicates improvement. Specifically, physical functioning was assessed using the SF-36 PCS score, a prespecified secondary endpoint in the doubleblind studies. The mental component summary (MCS) of the SF-36 was also evaluated.

The proportion of patients meeting composite response measures was also determined. The FM Syndrome Composite Response was predefined as the proportion of patients who achieved  $\geq 30\%$  reduction in pain VAS, a PGI-c response of 'much better' or 'very much better', and  $\geq 30\%$  reduction in FIQ total score. The FM Pain Composite Response was the proportion of patients who achieved  $\geq 30\%$  reduction in pain VAS and a PGI-c response of 'much better' or 'very much better.'

Changes from double-blind baseline in the FIQ 'tired upon awakening' subscale and in the Functional Outcomes of Sleep Questionnaire (FOSQ) [41] were determined at extension-study endpoint. The FOSQ is a patient-reported questionnaire that evaluates the effects of excessive sleepiness on daytime functioning; lower scores indicate greater difficulty in daily functioning.

# Statistical analysis

All data were summarized using descriptive statistics. Analyses of changes in safety and efficacy parameters were relative to the double-blind baseline, with study endpoint defined as the last available data at extension-study completion (week 52) or early discontinuation.

Data in summary tables (except AEs) are presented by final dose in the extension study; the final dose was defined as the last dose prescribed for the patient by the investigator. Data in AE summary tables are presented by the last dose taken at the time of event onset.

#### **Results**

# Patient disposition and baseline demographics

Of the 710 patients who completed double-blind treatment, 561 patients (79%) were assessed for eligibility in the long-term open-label extension study, and 560 patients were treated (Figure 1); one patient was not entered into the extension trial because of a positive test for cannabinoids on the drugs of abuse screen. The percentages of patients who entered the long-term extension from each of the two controlled studies were similar (81% for Study 06–008 and 78% for Study 06–009).

Overall, 319 (57%) patients completed the study, including 51% of those who had taken placebo and 60% of those who had taken SXB during the double-blind period. The most common reasons for discontinuation were AEs (23%, including non-treatment-emergent and treatment-emergent AEs), lack of efficacy (7%), withdrawal of consent (6%), and lost to follow-up (3%; Figure 1). The mean length of exposure was 198.9 nights.

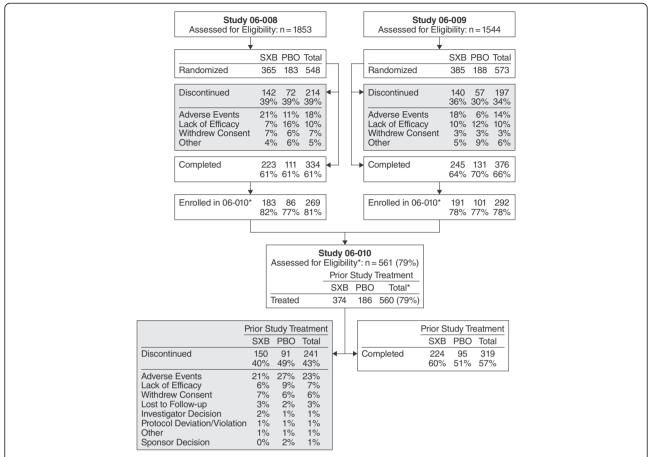
Figure 2 is a Kaplan-Meier survival curve of patient retention throughout all phases of the study and presents final retention rates with respect to participants who were randomized to each of the treatment groups during the double-blind phase as well as for subjects who subsequently enrolled in the open-label extension. As shown, extension study discontinuations were greater among patients who had been randomized to placebo in the parent study and were SXB-naïve prior to the extension, with these discontinuations mainly due to AEs and lack of efficacy.

Patients were predominantly female (91.1%) and white (91.4%), with a mean  $\pm$  standard deviation (SD) age of  $46.9 \pm 10.8$  years and mean  $\pm$  SD body mass index (BMI) of  $28.4 \pm 4.6$  kg/m². The mean  $\pm$  SD duration of FM symptoms was  $9.9 \pm 8.7$  years (Table 1), and nearly all patients (97.5%) had received treatment for FM prior to their participation in the double-blind studies.

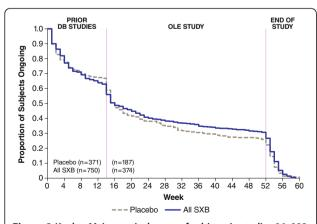
Double-blind baseline values for patients who entered the extension study indicated the presence of moderate to severe pain (mean  $\pm$  SD pain VAS of 72.0  $\pm$  13.3) and fatigue (mean  $\pm$  SD fatigue VAS of 73.1  $\pm$  14.8), and impaired functionality in daily living (mean  $\pm$  SD FIQ total score of 62.4  $\pm$  14.1; Table 1).

# Long-term safety

No deaths occurred during the study. Overall, 498 of 560 (88.9%) treated patients reported at least one treatmentemergent AE. The overall incidences of AEs for the SXB 4.5-g, 6-g, 7.5-g and 9-g dose groups were 54.1%, 61.3%, 68.2% and 78.6%, respectively (Table 2). The most frequently reported AEs (incidence ≥5% at any dose or overall) were nausea, headache, dizziness, nasopharyngitis, vomiting, sinusitis, diarrhea, anxiety, insomnia, influenza, somnolence, upper respiratory tract infection, muscle spasms, urinary tract infection and gastroenteritis viral



**Figure 1 Disposition of patients.** Studies 06–008 and 06–009 were concurrent phase 3, double-blind, placebo-controlled, clinical trials; 06–010 is the open-label extension of the phase 3 trials. The denominator for studies 06–008 and 06–009 is the number of randomized patients, and the denominator for 06–010 is the number of treated patients. \*Denominator is the number of completed patients from 06–008/06–009. PBO, placebo; SXB, sodium oxybate.



**Figure 2** Kaplan-Meier survival curve of subjects in studies 06–008 and 06–009 pooled, stratified, and summarized by double-blind treatment group and sequentially linked with data from subjects continuing into the open-label extension.

(Table 2). The maximum severity of most AEs was assessed as mild or moderate in all dose groups. The proportion of patients who discontinued due to a treatment-emergent AE was 21.8% (122/560 patients), and the proportions were similar among the dose groups: 4.5 g, 10.5%; 6 g, 8.3%; 7.5 g, 10.0%; and 9 g, 8.9%. The most frequent treatment-emergent AEs leading to study discontinuation were nausea (3.2%), anxiety (2.3%) and dizziness (2.0%). Of patients who discontinued due to AEs, 55.8% had done so by the end of month 2 in the extension study.

Twenty (3.6%) patients experienced at least one treatment-emergent SAE: seven (1.3%), five (1.2%), two (0.8%) and seven (6.3%) patients in the SXB 4.5-g, 6-g, 7.5-g and 9-g groups, respectively (one patient experienced SAEs at two different doses). These SAEs were single events unless otherwise noted and included atrial fibrillation; abdominal pain; upper abdominal pain; gastrointestinal hypomotility; chest pain in two patients; cholelithiasis in two patients with chronic cholecystitis in one of those patients and an additional case of acute cholecystitis; *Clostridium difficile* 

Table 1 Demographic and clinical characteristics of patients enrolled in the open-label extension

Parameter	Value (Number = 560)		
Age, years			
Mean (SD)	46.9 (10.8)		
≥ 65 years, number (%)	23 (4.1)		
Sex, number (%)			
Male	50 (8.9)		
Female	510 (91.1)		
Race, number (%)			
White	512 (91.4)		
Black	34 (6.1)		
Asian	6 (1.1)		
Other	8 (1.4)		
BMI, kg/m <sup>2</sup>			
Mean (SD)	28.4 (4.6)		
Range	16.4–41.5		
Years since first FM symptoms			
Mean (SD)	9.9 (8.7)		
Double-blind baseline values, mean (SD)			
Pain VAS	72.0 (13.3)		
Fatigue VAS	73.1 (14.8)		
FIQ total score	62.4 (14.1)		

BMI, body mass index; FIQ, Fibromyalgia Impact Questionnaire; FM, fibromyalgia syndrome; SD, standard deviation; VAS, visual analog scale.

colitis and endometriosis; diverticulitis; arteriosclerosis with hospitalization that resulted in *Staphylococcal* sepsis; limb injury as a result of an on-the-job accident with a saw that had no preceding clinical event such as dizziness, although an ongoing AE of feeling abnormal ('brain fog') was listed; accidental overdose resulting in encephalopathy; cervical spinal stenosis; breast cancer *in situ*; mental disorder; somatoform disorder; ovarian cyst; and chronic obstructive pulmonary disease. Serious AEs led to study withdrawal in six (1.1%) patients: one (0.2%) patient each in the SXB 4.5-g and 6-g groups, and 0 and four (3.6%) patients in the SXB 7.5-g and 9-g groups, respectively.

Given the pharmacology of SXB and prior clinical experience, specific AEs of interest are further characterized below.

# Abuse and overdose

Patients with a history of substance abuse were excluded from the double-blind trials. Detailed review of AE preferred terms from the open-label extension study did not identify any terms consistent with abuse, dependence, or severe withdrawal during treatment. There was one case of potential misuse in which a patient enrolled at more than

one study site; however, no AEs related to potential abuse were noted in this patient, and in the entire study, there was no conclusive evidence of abuse or diversion.

One case of accidental overdose was identified as a SAE (resulting in transient toxic encephalopathy); a patient who was advised to take SXB 9 g/night inadvertently took an extra 4.5 g for a total of 13.5 g for one night. The patient was hospitalized and use of the study drug was interrupted for one week, after which the patient resumed treatment and completed the study without further incident.

# Suicidality

Patients were excluded from the double-blind trials for suicidality and major depression. There were no suicides or suicide attempts in the open-label extension; a review of AE verbatim terms, tables, and listings coded by MedDRA preferred terms, and patient-diary data identified no terms consistent with AEs related to suicidal ideation or behavior. Data from the MINI suicidality module and the BDI-II questionnaire indicated 11 patients who showed some level of suicide risk, none of which involved suicidal behavior or resulted in self-harm. Of those 11 patients, one was discontinued for a protocol violation (history of suicidality) with no other findings of potential suicidality during the trial; one was discontinued for depression but was not listed as current for either suicide risk or major depressive episode at the safety follow-up visit; one was discontinued due to rheumatoid arthritis, which developed during the double-blind period; two withdrew consent; and six completed the study.

#### Depression

Depression, considered mild or moderate in severity, was identified in 24 (4.3%) patients and led to study withdrawal in 10 patients, dose reduction in two patients and transient treatment interruption in one patient. Adjustment disorder, major depression and depressed mood were reported in 10 (1.8%) patients and were considered mild or moderate in severity. Adjustment disorder led to study withdrawal in one patient and to SXB dose reduction in another patient.

Findings either on the MINI for major depression or severe depressive symptoms on the BDI-II were reported as AEs in 16 patients. Overall mean BDI-II depression scores were decreased from baseline at all time points, and the overall percentages of patients with BDI-II scores >13 (indicative of more than minimal depressive symptoms) decreased relative to baseline (32.7% at baseline versus 16.3% at study endpoint and 12.0% at final follow-up visit; Table 3).

# Respiratory adverse events including sleep-disordered breathing

The most commonly reported AE possibly related to respiratory depression was dyspnea, which was reported

Table 2 Most frequent treatment-emergent AEs by dose at time of AE onset in safety population

AE	Sodium oxybate dose at event onset <sup>a</sup>					
	4.5 g (n = 545)	6 g (n = 432)	7.5 g (n = 239)	9 g (n = 112)	Total (N = 560) <sup>b</sup>	
Any AE, number (%) <sup>c</sup>	295 (54.1)	265 (61.3)	163 (68.2)	88 (78.6)	498 (88.9)	
Nausea	44 (8.1)	44 (10.2)	23 (9.6)	10 (8.9)	112 (20.0)	
Headache	42 (7.7)	43 (10.0)	21 (8.8)	7 (6.3)	106 (18.9)	
Dizziness	29 (5.3)	28 (6.5)	13 (5.4)	6 (5.4)	72 (12.9)	
Nasopharyngitis	25 (4.6)	21 (4.9)	7 (2.9)	6 (5.4)	57 (10.2)	
Vomiting	21 (3.9)	16 (3.7)	9 (3.8)	7 (6.3)	52 (9.3)	
Sinusitis	14 (2.6)	21 (4.9)	13 (5.4)	4 (3.6)	50 (8.9)	
Diarrhea	16 (2.9)	24 (5.6)	7 (2.9)	4 (3.6)	49 (8.8)	
Anxiety	18 (3.3)	18 (4.2)	11 (4.6)	3 (2.7)	44 (7.9)	
Insomnia	12 (2.2)	14 (3.2)	10 (4.2)	3 (2.7)	38 (6.8)	
Influenza	12 (2.2)	14 (3.2)	9 (3.8)	3 (2.7)	37 (6.6)	
Somnolence	10 (1.8)	15 (3.5)	4 (1.7)	7 (6.3)	34 (6.1)	
Upper respiratory tract infection	2 (0.4)	18 (4.2)	11 (4.6)	4 (3.6)	34 (6.1)	
Muscle spasms	7 (1.3)	8 (1.9)	10 (4.2)	4 (3.6)	29 (5.2)	
Urinary tract infection	5 (0.9)	8 (1.9)	5 (2.1)	6 (5.4)	22 (3.9)	
Gastroenteritis viral	1 (0.2)	4 (0.9)	5 (2.1)	6 (5.4)	16 (2.9)	

'Most frequent' is defined as ≥5% in any dose group or overall. <sup>a</sup> All patients began treatment in the long-term extension study with SXB 4.5 g/night and remained at that dose level for at least one week, with subsequent dose adjustments to address the level of response as well as safety and tolerability as stated in 'Methods;' <sup>b</sup>if the dose at AE onset was not among the indicated doses, the patient was summarized in the 'Total' group only; <sup>c</sup>values of Any AE, (number and percent) may not match the sum of the listed individual events since uncommon events are not included. AE, adverse event.

in 18 (3.2%) patients. Sleep apnea syndrome of moderate severity was reported in one (0.2%) patient. A diagnosis of sleep apnea in the absence of stable continuous positive airway pressure therapy was an exclusion criterion, as was an increased risk of sleep apnea that occurred during the double-blind studies.

No report of sleep-disordered breathing led to study withdrawal. Events of apnea, respiratory rate decreased and respiratory depression led to SXB dose reduction in two, one, and one patients, respectively. There were no reports of cyanosis or hypoventilation.

Table 3 Beck Depression Inventory version II (BDI-II) scores at baseline and endpoint

	Baseline	Endpoint
Number	559	557
Mean BDI-II score (SD)	11.1 (8.15)	5.8 (7.03)
Median BDI-II score	10.0	3.0
Range in BDI-II score	0 to 56	0 to 40
BDI-II severity (score)		
Minimal (0 to 13), number (%)	376 (67.3)	466 (83.7)
Mild (14 to 19), number (%)	97 (17.4)	62 (11.1)
Moderate (20 to 28), number (%)	67 (12.0)	21 (3.8)
Severe (29 to 63), number (%)	19 (3.4)	8 (1.4)

SD, standard deviation.

#### Sedation

The most common AE potentially related to CNS depression was daytime somnolence, which occurred in 34 (6.1%) patients (43 events) and was of mild or moderate severity. Somnolence led to study withdrawal in five patients and to dose reduction in 18 of the 43 events. Sedation, decreased level of consciousness, hypersomnia and hangover occurred in seven (1.3%), three (0.5%), two (0.4%) and one (0.2%) patients, respectively. Hypersomnia led to study withdrawal in one patient and to SXB dose reduction in another patient. Sedation and a lower level of consciousness each led to study withdrawal in one patient. (See also 'Falls, syncope, and accidents' below.)

# Sleepwalking

Sleepwalking occurred in five (0.9%) patients; it was graded as severe but not serious in one patient and led to SXB dose reduction in two patients and study withdrawal in two patients. No sleepwalking-associated injuries were reported.

# Falls, syncope, and accidents

Twenty (3.6%) patients had falls (potentially related to a hangover effect or to the underlying FM), which led to two study withdrawals and two patients with dose reductions. Three (0.5%) patients were involved in road traffic accidents, and two (0.4%) were involved in non-traffic accidents. While one of the traffic accidents was considered

severe, none of them was deemed related to treatment, and neither of the two non-traffic accidents was related to treatment. Three patients (0.5%) had syncope, and one (0.2%) had vasovagal syncope resulting in a fall.

### Weight changes

A trend for decreased body weight was observed. For patients on SXB during the double-blind phase, the mean body weight continued to decline from baseline to approximately –5% by week 52 (Figure 3). A parallel reduction in body weight was observed for patients who had previously received placebo and then initiated SXB during the extension. AEs related to weight loss (decreased weight, anorexia and decreased appetite) were reported in 43 (7.7%) patients. AEs related to loss of weight were severe in one (0.2%) patient, led to SXB dose reduction in five (0.9%) patients and led to study withdrawal in four (0.7%) patients. AEs related to weight gain were less frequent; there was increased weight in two (0.4%) patients not accompanied by edema and increased appetite in one (0.2%) patient.

# Maintenance of treatment response

For patients with at least 12 months of SXB exposure (receiving active treatment in double-blind and open-label extension study periods combined, n = 210), the mean improvements from baseline observed at the end of the double-blind period (14 weeks) were maintained over the duration of the long-term extension for pain VAS, fatigue VAS, FIQ total score and SF-36 PCS (Figure 4). The mean changes from baseline to week 14 (end of the previous

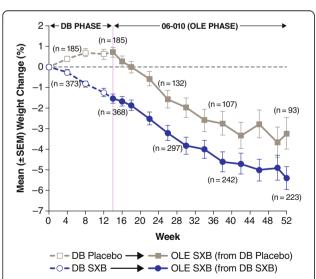
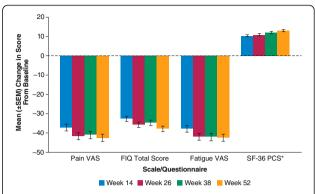


Figure 3 Mean weight change from baseline for patients who entered the OLE study, by prior double-blind phase 3 study treatment. 06–010 is the OLE of the DB phase 3 trials (placebo patients in the DB phase were initiated on active treatment at the start of the OLE phase). DB, double-blind; OLE, open-label extension; SEM, standard error of the mean; SXB, sodium oxybate.



**Figure 4** Maintenance of sodium oxybate therapeutic response in open-label extension study for patients with at least **12** months of sodium oxybate exposure (n = 210). \*SF-36 PCS is reported for weeks 14, 18, 38 and 42. FIQ, Fibromyalgia Impact Questionnaire; SEM, standard error of the mean; SF-36 PCS, 36-item short-form health survey physical component summary; VAS, visual analog scale.

controlled study) and from the same controlled-study baseline to week 52 (end of the open-label extension study), respectively, were as follows: for the pain VAS, -37.2 and -42.5; for the FIQ total score, -32.6 and -37.9; and for the fatigue VAS, -37.9 and -42.3, demonstrating maintenance of effect. The mean changes from controlled-study baseline for SF-36 PCS were 10.3, 10.9, 12.1 and 13.1 points at weeks 14, 18, 38 and 52, respectively, also demonstrating maintenance of effect; changes from baseline in the MCS were minimal at all time points (data not shown).

For all treated patients in the long-term extension study, responder analyses showed that 68.8% and 53.0% achieved  $\geq 30\%$  and  $\geq 50\%$  reduction in the pain VAS at extension-study endpoint, respectively (relative to controlled-study baseline), and similar proportions achieved reductions  $\geq 30\%$  (69.7%) and  $\geq 50\%$  (52.3%) in FIQ total score (Table 4). At extension-study endpoint, 60.4% of patients responded with PGI-c responses of 'very much better' or 'much better' and investigators considered 63.2% of the patients 'very much improved' or 'much improved' in CGI-c scores (Table 4). Approximately half (50.3%) of the patients were responders in the FM Syndrome Composite Response, and 52.4% of patients were responders in the FM Pain Composite Response at the extension-study endpoint (Table 4).

Reduction in morning tiredness (FIQ 'tired upon awakening' subscale) and improvement in daytime function related to sleep (FOSQ total score) were seen across all doses (Table 5).

# Discussion

Long-term tolerability and efficacy in FM have been observed in clinical trials with pregabalin, duloxetine, and milnacipran [13-17]. Results from this study similarly provide evidence for the tolerability of SXB during exposure

Table 4 Responder analyses at open-label study endpoint in patients with FM syndrome

Parameter	Sodium oxybate final dose					
	4.5 g	6 g	7.5 g	9 g	Total <sup>a</sup>	
Pain VAS	number = 165	number = 187	number = 114	number = 81	number = 551	
≥30% reduction, number (%)	112 (67.9)	140 (74.9)	67 (58.8)	59 (72.8)	379 (68.8)	
≥50% reduction, number (%)	88 (53.3)	110 (58.8)	47 (41.2)	47 (58.0)	292 (53.0)	
FIQ total score	number = 168	number = 187	number = 114	number = 81	number = $554$	
≥30% reduction, number (%)	113 (67.3)	142 (75.9)	67 (58.8)	61 (75.3)	386 (69.7)	
≥50% reduction, number (%)	81 (48.2)	110 (58.8)	51 (44.7)	47 (58.0)	290 (52.3)	
PGI-c	number = 167	number = 187	number = 114	number = 81	number = $553$	
'Very much better' or 'much better,' number (%)	103 (61.7)	117 (62.6)	59 (51.8)	53 (65.4)	334 (60.4)	
CGI-c	number = 168	number = 187	number = 114	number = 81	number = $554$	
'Very much improved' or 'much improved,' number (%)	106 (63.1)	120 (64.2)	66 (57.9)	56 (69.1)	350 (63.2)	
FM Syndrome Composite Response	number = 167	number = 187	number = 114	number = 81	number = 553	
Responders, number (%) <sup>b</sup>	79 (47.3)	104 (55.6)	48 (42.1)	46 (56.8)	278 (50.3)	
FM Pain Composite Response	number = 167	number = 187	number = 114	number = 81	number = 553	
Responders, number (%) <sup>c</sup>	85 (50.9)	107 (57.2)	50 (43.9)	47 (58.0)	290 (52.4)	

For Pain VAS, baseline was the average of all available daily averages during the last week of the baseline period in the double-blind studies. For post-baseline assessments, the average of all daily averages during the prior week was used. Study endpoint was defined as the last available data (study completion or early discontinuation). <sup>a</sup>If the final dose was not among those indicated, the patient was summarized only for the 'Total' group; <sup>b</sup>Fibromyalgia Syndrome Composite Responders were patients who achieved PGI-c response of 'very much better' or 'much better,' ≥30% reduction in pain VAS, and ≥30% reduction in FIQ total score at study endpoint compared with baseline of the double-blind study; <sup>c</sup>Fibromyalgia Pain Composite Responders (at endpoint) were patients who achieved PGI-c response of 'very much better' and who had ≥30% reduction in pain VAS at study endpoint compared with baseline of the double-blind study. CGI-c, Clinical Global Impression of Change; FIQ, Fibromyalgia Impact Questionnaire; FM, fibromyalgia syndrome; PGI-c, Patient Global Impression of Change; VAS, visual analog scale.

of up to one year, with maintenance of clinically important improvements in pain and other FM symptoms during that period. Of the 560 patients who entered the extension after completing either of the two phase 3 double-blind studies, 402 (71.8%) patients were treated for at least six months, and 210 (37.5%) patients received treatment for at least one year; more than half (57%) of the patients who were enrolled completed the study.

There were no deaths in this study. While SAEs were reported in 20 (3.6%) patients and led to discontinuation in six of these individuals, only three SAEs in two patients were considered related to treatment: accidental overdose, transient toxic encephalopathy (resulting from the accidental overdose) and gastrointestinal hypomotility. The most frequently reported AEs were similar to those observed in previous studies of SXB in patients with narcolepsy [24]

Table 5 Change from baseline at open-label study endpoint in FIQ 'tired upon awakening' subscale and FOSQ

Parameter	Sodium oxybate final dose					
	4.5 g	6 g	7.5 g	9 g	Total <sup>a</sup>	
FIQ subscale: 'tired upon awakening'						
Baseline, number	172	188	114	81	559	
Mean (SD)	7.93 (1.77)	8.19 (1.74)	8.35 (1.69)	8.57 (1.48)	8.21 (1.71)	
Endpoint, number	168	187	114	81	554	
Mean change (SE)	-4.16 (0.25)	-4.56 (0.22)	-3.84 (0.31)	-4.88 (0.34)	-4.33 (0.13)	
FOSQ total score						
Baseline, number	162	182	114	79	541	
Mean (SD)	14.00 (3.82)	13.73 (3.60)	13.20 (3.61)	12.76 (3.74)	13.56 (3.71)	
Endpoint, number	157	181	114	79	535	
Mean change (SE)	2.75 (0.30)	3.19 (0.27)	3.28 (0.37)	3.82 (0.42)	3.15 (0.16)	

Study endpoint was defined as the last available data (study completion or early discontinuation). <sup>a</sup>If the final dose was not among those indicated, the patient was summarized only for the 'Total' group. FIQ, Fibromyalgia Impact Questionnaire; FOSQ, Functional Outcomes of Sleep Questionnaire; SD, standard deviation; SE, standard error.

and FM [30,32,33], and nausea, anxiety and dizziness were the AEs most often resulting in study discontinuation.

There appeared to be a linear dose response for overall AEs, but not for individual AEs, although evaluation of a dose-response relationship for particular AEs was precluded by the open-label design and the allowance of flexible dosing throughout the study. However, the 9-g dose was associated with a higher incidence of nasopharyngitis, vomiting, somnolence, urinary tract infection and gastroenteritis, but there was no consistent pattern indicating that the incidence of these AEs was associated with increased doses. It should also be noted that compared with other dosage groups, the number of exposures to 9 g was lowest of all allowed dosages in the study. No abuserelated issues or signals of diversion were observed in the current study, consistent with the low levels of diversion, abuse and dependence that have been reported with use of prescribed SXB [42].

Signs of suicidality and major depression were monitored closely, especially since FM patients have been reported to have a higher prevalence of major depression than the general population [43,44], as well as an increased risk of suicide [45-47]. However, in this study, there was no sign of increased suicidality in patients receiving long-term SXB. Additionally, no risk of increased depression was detected and, although depression was not formally evaluated as an outcome, it should be noted that relative to baseline, mean BDI-II scores improved, and a smaller proportion of patients at endpoint reported depression that was greater than 'minimal depression' on the BDI-II.

Treatment with SXB was associated with a mean weight loss, consistent with what has been observed with SXB in a retrospective chart review of patients with narcolepsy [48]. Weight loss was reported as an AE in 3.8% of patients, with one event of decreased weight graded as severe. Of note, the mean baseline BMI for patients enrolled in this study was 28.4 kg/m², a level considered pre-obese [49].

With respect to therapeutic response, SXB provided clinically important improvements over the study duration across multiple FM domains identified as important by OMERACT, including pain, functioning, fatigue and tiredness. Both patient- and investigator-rated overall well-being assessments at the end of the study indicated long-term improvement. Importantly, not only did 68.8% of patients achieve  $\geq 30\%$  reduction in pain compared with baseline, a clinically meaningful level of pain relief [50], but more than half (53.0%) of the patients achieved  $\geq 50\%$  reduction, which is considered a substantial decrease in pain [34].

The pain, fatigue, sleep-related and functional benefits were also supported by substantial improvements on the FIQ, with proportions of patients achieving the 30% and 50% thresholds similar to those observed for pain. For

perspective, note that a smaller (14%) change on the FIQ has been shown to represent the minimal clinically important difference [35]. The robustness of the response across individual outcomes was also reflected by the high proportions of patients who achieved the FM Syndrome Composite Response (50.3%) and the Fibromyalgia Pain Composite Response (52.4%). Composite measures, which represent a conservative assessment of response since they require that patients fulfill two or more criteria to be considered responders, have been reported only in clinical FM trials of milnacipran [51-55] and SXB [30,32,33].

Several limitations of this study should be noted including lack of a placebo group since this was an open-label study. Common to such extension studies, patients remaining in the study generally represent a self-selected population of those who both tolerated the drug and achieved efficacy. Furthermore, this study used populations from previous clinical trials, which were restricted by specific inclusion and exclusion criteria. For both of these reasons, the results may not be fully generalizable to the clinical setting.

An additional limitation is that the overall discontinuation rate of 43% does not enable a true assessment of efficacy in all patients at the one-year time point. However, applying a worst-case scenario in which discontinued patients are assumed to be non-responders (that is, did not achieve ≥30% reduction in pain VAS) still suggests a substantial treatment benefit, with a responder rate at endpoint of 45.7%. Thus, it should be considered that the true response is likely to fall between this estimate and the 68.8% reported. It should also be noted that the overall discontinuation rate was consistent with those seen in other FM open-label extension studies [13,14,16]. The 7% discontinuations due to lack of efficacy suggests that the therapeutic effect that was maintained over the longterm and over multiple efficacy endpoints was clinically meaningful in the patients who tolerated the drug.

Overall, the long-term study results support those from the phase 2 and phase 3 controlled clinical trials [30-33] in demonstrating a similar safety profile; similar improvements across multiple clinically meaningful FM domains were observed and maintained throughout the duration of the study. The demonstrated long-term effectiveness of SXB in FM should be viewed in light of its overall safety profile and potential risks of its use.

#### **Conclusions**

The long-term, open-label (up to 38 weeks) safety profile of SXB in FM patients was similar to those observed in the phase 2 and phase 3 double-blind trials. Treatment with SXB was associated with clinically relevant improvements across multiple FM domains, including pain and functioning; these improvements were maintained during long-term treatment (up to 52 weeks). These data support

the conclusion that SXB can provide long-term benefits in the multidimensional management of FM. While multidimensional efficacy is a desired goal of therapy, any therapeutic benefits should be weighed against other factors, including individual patient needs as well as potential risks.

#### Abbreviations

ACR, American College of Rheumatology; AE, adverse event; BDI-II, Beck Depression Inventory version II; BMI, body mass index; CGI-c, clinical global impression of change; CNS, central nervous system; EU, European Union; FIQ, Fibromyalgia Impact Questionnaire; FM, fibromyalgia syndrome; FOSQ, Functional Outcomes of Sleep Questionnaire; GABA, γ-aminobutyric acid; GHB, γ-hydroxybutyrate; IMMPACT, Initiatives on Methods, Measurement, and Pain Assessment in Clinical Trials; MCS, mental component summary; MedDRA, Medical Dictionary for Regulatory Activities; MINI, Mini-International Neuropsychiatric Interview; OMERACT, Outcome Measures in Rheumatology Clinical Trials; PCS, physical component summary; PGI-c, patient global impression of change; QoL, quality of life; REM, rapid eye movement; SAE, serious adverse event; SD, standard deviation; SF-36, 36-item short-form health survey; SWS, slow wave sleep; SXB, sodium oxybate; US, United States; VAS, visual analog scale.

#### Competing interests

MS, SP, and IJR are consultants to and their institutions have received research support from Jazz Pharmaceuticals, Inc. MS also has acted as a consultant to Allergan and has been a consultant and participated on the speakers bureaus of Eli Lilly, Pierre Fabre Médicament, Pfizer, and UCB. CA is a consultant to UCB, Pfizer, Daiichi-Sankyo, and Grunenthal. SP acted as a consultant to Pfizer, Lilly, and Pierre Fabre Médicament. IJR has been a consultant to Pfizer, Lilly, Grunenthal, and Pierre Fabre Médicament, and has participated on the speakers bureaus of Eli Lilly and Pfizer. SAH, YGW, and DRG are employees and shareholders of Jazz Pharmaceuticals, Inc. This study was sponsored by Jazz Pharmaceuticals, Inc. The Curry Rockefeller Group, LLC, received payment from Jazz Pharmaceuticals, Inc., for editorial and graphic assistance.

#### Authors' contributions

MS, CA, IJR, YGW, SAH and DRG contributed to conception and design of the study. MS, CA, SP and IJR were involved in data acquisition. MS, CA, IJR, YGW and SAH analyzed and interpreted the data. MS, SP, IJR, YGW, DRG and SAH drafted the manuscript, with review, criticism for intellectual content, and revisions provided by all authors; all authors read and approved the final manuscript.

# Acknowledgements

The authors thank E. Jay Bienen, PhD, and Linnéa C. Elliott, who provided medical writing and editing services on behalf of The Curry Rockefeller Group, LLC, and Deborah Waxman, who provided medical writing services from Jazz Pharmaceuticals, Inc. The authors would also like to thank the clinical investigators (listed below), their staff, and the patients for their participation in this study. The Sodium Oxybate 06–010 FM Study Group members who participated in this study are as follows:

France: Nathalie Cantagrel, MD, C.H.U. - Hopital Rangueil Centre, d'evaluation et de traitement de la douleur Toulouse Cedex; Anne Dumolard, MD, CHU de Grenoble - Hopital Sud Clinique, Universitaire de Rhumatologie, Echirolles Cedex; Pierre-Yves Hatron, MD, CHRU de Lille - Hopital Claude Huriez, Service de Medecine Interne and Pharmacie Centrale, Lille Cedex; Serge Perrot, MD PhD, Hopital Hotel-Dieu, Service de Medecine Interne and Service Pharmacie, Paris; Bruno Rioult, MD, Centre Catherine De Sienne, Unite d'evaluation et de traitement de la Douleur and Centre Catherine De Sienne Pharmacie, Nantes Cedex; Eric Serra, MD, CHU d'Amiens-Hopital Nord, Pharmacie Centrale-essais cliniques and Service de Rhumatologie-Unite de recherche clinique P.R.E.D.O. S, Amiens Cedex.

**Germany:** Ulrike Jaeger, MD, Gemeinschaftspraxis Schmerzzentrum, Hamburg; Frank Petzke, MD, SchmerzambulanzKlinik und Poliklinik fur Anästhesiologie und Operative Intensivmedizin der Uniklinik, Köln; Wolfgang Sohn, MD, Schwalmtal; Michael Spaeth, MD, Praxis fuer Innere Medizin und Rheumatologie, Graefelfing; Thomas Weiss, MD, Mannheim; Burkhard

Wiedeking, MD, Essen; Hans-Dieter Zug, MD, Gemeinschaftspraxis fur Anästhesie und spezielle Schmerztherapie, Böblingen. Italy: Laura Bazzichi, MD, Ambulatory of Clinical Rheumatology, Azienda Ospedaliero-Universitaria Pisana Santa Chiara Hospital, Pisa. Spain: Cayetano Alegre, MD, PhD, Servicio de Reumatologia Hospital and Servicio de Farmacia Ensayos Clinicos, Edificio Maternal (Solano), Universitari Vall d'Hebron, Barcelona; Antonio Fernández Nebro, MD, PhD, Servicio de Reumatologia and Servicio de Farmacia Planta Sotano, Pabellon A, Hospital Universitario Carlos Haya, Pabellon Hospital Civil, Malaga; Juan Gómez-Reino, MD. PhD. Servicio de Reumatologia Hospital Clinico and Servicio de Farmacia. planta-4 Hospital, Universitario de Santiago, Santiago de Compostela; Violant Poca, MD, Institut Ferran de Reumatologia Paseo and Servicio de Farmacia, Institut Ferran de Reumatologia Paseo, Manel Girona, Barcelona; Rubén Queiró, MD, Servicio de Reumatologia Hospital Central de Asturias and Servicio de Farmacia, planta -4 Hospital Central de Asturias, c/ Celestino Villamil, s/n Oviedo; Arturo Rodríguez de la Serna, MD, Servicio de Reumatologia, Hospital de la Santa Creu i Sant Pau, Barcelona.

The Netherlands: Robert van Seventer, MD, Amphia Ziekenhuis, Breda. United Kingdom: Keatley Adams, MD, Department of Rheumatology, Lever Chambers Centre for Health, Bolton; Ernest Choy, MB BCh, MRCP (UK), MD, FRCP, King's College Hospital, London; David Walker, BA, MBBS, MA, MD, Freeman Hospital, Newcastle upon Tyne.

United States: Patrick Adler, DO, Yardley, PA; Mark Barber, DO, Professional Clinical Research, Interlochen, MI; Lucinda Bateman, MD, Fatigue Consultation Clinic, Salt Lake City, UT; Robert Bennett, MD, FRCP, Oregon Health & Science University Research and OHSU Research Pharmacy, Portland, OR; James L. Borders, MD, Central Kentucky Research Associates, Inc, Lexington, KY; Thomas Bowden, DO, Charleston Internal Medicine, Charleston, WV; Christopher S. Calder, MD, PhD, Upstate Clinical Research, LLC, Upstate Neurology Consultants, LLP, Albany, NY; Robert J. Capps, MD, Rheumatology Consultants, PLLC, Knoxville, TN; Vishala L. Chindalore, MD, Anniston Medical Clinic/Pinnacle Research, Anniston, AL; Steve Choi, MD, Hometown Urgent Care and Research, Dayton, OH; Bruce Cleeremans, MD, Nervo Pro Research, Irvine, CA; Stephen C. Cohen, MD, Sun Research Institute, San Antonio, TX; Patricia Coleman-Miezan, MD, PCM Medical Services, Lansing, MI; Harry Collins, MD, Anderson & Collins Clinical Research, Inc, Edison, NJ; Maryann Colvard, MD, Summit Research Network, Inc, Portland, OR; Craig Curtis, MD, Compass Research, LLC, Orlando, FL; Adnan Dahdul, MD, FutureCare Studies, Inc, Springfield, MA; Ashrito Dayal, MD, The Arthritis Clinic/Carolina Bone and Joint, Charlotte, NC; Michael Dempsey, MD, Albuquerque Neuroscience, Inc, Albuquerque, NM; John K. Dexter, MD, Clinvest, Springfield, MO; Mary Ann R. Domingo, MD, Memorial Health System, Inc, d/b/a Michiana Arthritis & Osteoporosis Center, South Bend, IN; Irl J. Don, MD, Clayton Medical Research, St. Louis, MO; Michael Dunn, MD, Quality Clinical Research, Inc, Omaha, NE; Evan Ekman, MD, Southern Orthopaedic Sports Medicine, Columbia, SC; William Travis Ellison, MD, Radiant Research, Greer, SC; Neil T. Feldman, MD, Clinical Research Group of St. Petersburg, Inc, St. Petersburg, FL; R. David Ferrera, MD, Sacramento Research Medical Group, Sacramento, CA; James Fidelholtz, MD, Hilltop Physicians Inc. Hightop Medical Research Center, Cincinnati, OH; Gary E. Fink, MD, Low Country Rheumatology, PA, Low Country Research Center, Charleston, SC; Stephen S. Flitman, MD, 21st Century Neurology, a division of Xenoscience, Inc, Phoenix, AZ; Asad Fraser, MD, Graves Gilbert Clinic, Bowling Green, KY; David Fried, MD, Omega Medical Research, Warwick, RI; William George, MD, Professional Clinical Research, Inc, at Great Lakes Family Care, Cardillac, MI; James Greenwald, MD, Medex Healthcare Research, Inc, St. Louis, MO; Daniel M. Gruener, MD, CRI Worldwide, LLC, Philadelphia, PA; Roger P. Guthrie, MD, Arroyo Medical Group, Inc, Pismo Beach, CA; Kevin Hackshaw, MD, The Ohio State University Davis Medical Research Center, Columbus, OH; Douglas Haselwood, MD, Med Investigations Inc, Fair Oaks, CA; Michael A. Hassman, DO, Comprehensive Clinical Research, Berlin, NJ; Andrew J. Holman, MD, Pacific Rheumatology Research Inc, Renton, WA; John D. Hudson, MD, Future Search Trials, Austin, TX; David Johnson, MD, Bluegrass Internal Medicine, Owensboro, KY; Thomas Johnson, MD, Center for Arthritis and Rheumatism, Vero Beach, FL; Robert Kalb, MD, Clinical Research Source, Inc, Perrysburg and Bone, Joint & Spin Surgeons, Inc, Toledo, OH; Kevin J. Kempf, MD, Radiant Research San Antonio Northeast, San Antonio, TX; Ronica Kluge, MD, Clinical Physiology Associates, Clinical Study Center, Ft. Myers, FL; Michael D. Kohen, MD, Coastal Medical Research, Inc, Port Orange and Allergy, Asthma, Arthritis, & Lung Daytona Beach, FL; Rebecca Knight, MD, MS, Knight Medical & Rehab Center, LLC, d/b/a/ Knight Center for Integrated Health, Peoria, IL; Richard A. Krause, MD, ClinSearch, LLC and Plaza Orthopaedics, Chattanooga, TN; Lori Lavelle, DO, Altoona Center for

Clinical Research, North Duncansville, PA; David R. Lesch, MD, Georgia Neurology & Sleep Medicine Associates, Suwanee, GA; William Paul Maier, MD, PRO Research, Eugene, OR; Peter Manolukas, DO, Tri State Medical Group, Inc, Beaver, PA; Dennis C. McCluskey, MD, Radiant Research, Mogadore, OH; James I. McMillen, MD, Central Pennsylvania Clinical Research, Mechanicsburg, PA; Michael McNett, MD, Center for Fibromyalgia, Fatigue and Chronic Pain, Chicago, IL; Daksha Mehta, MD, Center for Arthritis & Osteoporosis, Elizabethtown, KY; Martin D. Mollen, MD, Arizona Research Center, Phoenix, AZ; Richard Nielsen MD, Professional Clinical Research, Inc at Crystal Lake Health Center, Benzonia, MI; Leonel Perez-Limonte, MD, Applemed Research Inc, Miami, FL; Ronald M. Pucillo, MD, Clinical Health Research, LLC, Sugar Land, TX; Richard L. Rauck, MD, The Center for Clinical Research, Winston-Salem, NC; Ralph W. Richter, MD, Tulsa Clinical Research, LLC, Tulsa, OK; Dennis F. Riff, MD, FACG, Advanced Clinical Research Institute, Anaheim, CA; Victor Rosenfeld, MD, Sansum Clinic and Sleep Med-Encina Lodge; Santa Barbara, CA; Norman Rosenthal, MD, Capital Clinical Research Associates, Rockville, MD; David B. Ross, MD, Sunrise Medical Research, Plantation, and Lauderdale Lakes, FL; Eric R. Ross, MD (Initial PI was Robert Schreiman, MD), Apex Research Institute, Santa Ana, CA; I. Jon Russell, MD, PhD, The University Clinical Research Center, San Antonio, TX; Andrew Savin, MD, Deerpath Physicians Group, Gurnee, IL; Douglas R. Schumacher, MD, Radiant Research, Columbus, OH; J. Kyle Schwab, MD, Louisiana Sleep Foundation, LLC, Baton Rouge, LA; Larry J. Sharp, DO, DFW Wellness, Fort Worth, TX; David Sikes, MD, Florida Medical Clinic, PA, Zephyrhills, FL; Joel Silverfield, MD, Tampa Medical Group, P.A. 4700 N, Tampa, FL; Steve Sitar, MD, Orange County Clinical Trials, Anaheim, CA; Teresa S. Sligh, MD, Providence Clinical Research, Burbank, CA; Timothy R. Smith, MD, Mercy Health Research, St. Louis, MO; Roland Staud, MD, University of Florida Center for Musculoskeletal Pain Research; Gainesville, FL; Todd J. Swick, MD, PA, Houston, TX; Marvin Tark, MD, Drug Studies America, Marietta, GA; Miguel E. Trevino, MD, Innovative Research of West Florida, Inc, Largo and Clearwater, FL; Thomas M. Wade, MD, Investigative Clinical Research of Indiana, LLC, Indianapolis, IN; Edward Walko, DO, Advanced Pain Management & Rehabilitation, Hilltop Medical Center, Virginia Beach, VA; Craig Wiesenhutter, MD, Coeur d'Alene Arthritis Clinic, Coeur d'Alene, ID; Katherine Willingham, MD, Cotton-O'Neil Clinical Research Center, Topeka, KS; James Michael Wilson, MD, Carolinas Center for Rheumatology & Arthritis Care, PA, Charlotte, NC; John Winfield, MD, Caldwell Memorial Hospital Daughtridge Arthritis Clinic, Lenoir and Appalachian Regional Rheumatology, Boone, NC; Bret A. Wittmer, MD, Commonwealth Biomedical Research, LLC, Madisonville, KY; Douglas Young, MD, Northern California Research, Carmichael and Sacramento, CA; Ronald Ziman, MD, FACP, Northridge Neurological Center, Northridge Neurological Research, Northridge, CA.

#### **Author details**

<sup>1</sup>Rheumatologische Schwerpunktpraxis, Bahnhofstrasse 95, 82166 Graefelfing, Munich, Germany. <sup>2</sup>Institut Universitari Dexeus, Carrer Sabino de Arana 5, 08028 Barcelona, Spain. <sup>3</sup>Service de Médecine Interne et Consultation de la Douleur, Hôpital Dieu, Université Paris, Descartes, INSERM U 987, 1 Place du Parvis Notre Dame, 75004 Paris, France. <sup>4</sup>Jazz Pharmaceuticals, Inc, 3180 Porter Drive, Palo Alto, CA 94304, USA. <sup>5</sup>Department of Medicine, University of Texas Health Science Center at San Antonio, 7434 Floyd Curl Drive, San Antonio, TX 78229, USA. <sup>6</sup>Leitender Arzt Rheumatologie, Spital Linth, 8730 Uznach, Switzerland.

Received: 29 October 2012 Accepted: 25 October 2013 Published: 11 November 2013

#### References

- Wolfe F, Smythe HA, Yunus MB, Bennett RM, Bombardier C, Goldenberg DL, Tugwell P, Campbell SM, Abeles M, Clark P, Fam AG, Farber SJ, Fiechtner JJ, Franklin CM, Gatter RA, Hamaty D, Lessard J, Lichtbroun AS, Masi AT, McCain GA, Reynolds WJ, Romano TJ, Russell IJ, Sheon RP: The American College of Rheumatology 1990 criteria for the classification of fibromyalgia: report of the Multicenter Criteria Committee. Arthritis Rheum 1990, 33:160–172.
- Wolfe F, Clauw DJ, Fitzcharles MA, Goldenberg DL, Katz RS, Mease P, Russell AS, Russell IJ, Winfield JB, Yunus MB: The American College of Rheumatology preliminary diagnostic criteria for fibromyalgia and measurement of symptom severity. Arthritis Care Res (Hoboken) 2010, 62:600–610.
- 3. Jain AK, Carruthers BM, van de Sande MI, Barron SR, Donaldson CCS, Dunne JV, Gingrich E, Heffez DS, Leung FY-K, Malone DG, Romano TJ, Russell IJ, Saul D, Seibel DG: Fibromyalgia syndrome: Canadian clinical working case definition, diagnostic, and treatment protocols—a consensus document. *J Musculoskelet Pain* 2003, 11:3–107.

- Wolfe F, Ross K, Anderson J, Russell IJ, Hebert L: The prevalence and characteristics of fibromyalgia in the general population. *Arthritis Rheum* 1995. 38:19–28
- Wolfe F, Anderson J, Harkness D, Bennett RM, Caro XJ, Goldenberg DL, Russell IJ, Yunus MB: Health status and disease severity in fibromyalgia. Results of a six-center longitudinal study. Arthritis Rheum 1997, 40:1571–1579.
- Alegre De Miquel C, Sellas Fernández A: Fibromyalgia: feeling and pain. Med Clin (Barc) 2008, 131:503–504.
- Mease P, Arnold LM, Choy EH, Clauw DJ, Crofford LJ, Glass JM, Martin SA, Morea J, Simon L, Strand CV, Williams DA, OMERACT Fibromyalgia Working Group: Fibromyalgia syndrome module at OMERACT 9: domain construct. J Rheumatol 2009, 36:2318–2329.
- Choy EH, Mease PJ: Key symptom domains to be assessed in fibromyalgia (outcome measures in rheumatoid arthritis clinical trials). Rheum Dis Clin North Am 2009, 35:329–337.
- Perrot S, Bouhassira D, Fermanian J, Cercle d'Etude de la Douleur en Rhumatologie: Development and validation of the Fibromyalgia Rapid Screening Tool (FiRST). Pain 2010, 150:250–256.
- Cymbalta® (duloxetine hydrochloride) delayed-release capsules prescribing information: Eli Lilly and Company, Indianapolis, IN; 2011. http://pi.lilly.com/ us/cymbalta-pi.pdf.
- 11. Savella\* (milnacipran hydrochloride) prescribing information: Forest Pharmaceuticals, St. Louis, MO; 2009. http://www.frx.com/pi/Savella\_pi.pdf.
- Lyrica® (pregabalin) capsules prescribing information: Pfizer, Inc., New York, NY; 2011. http://labeling.pfizer.com/ShowLabeling.aspx?id=561.
- Arnold LM, Emir B, Murphy TK, Zeiher BG, Pauer L, Scott G, Petersel D: Safety profile and tolerability of up to 1 year of pregabalin treatment in 3 open-label extension studies in patients with fibromyalgia. Clin Ther 2012 34:1097–1102
- Branco JC, Cherin P, Montagne A, Bouroubi A: Longterm therapeutic response to milnacipran treatment for fibromyalgia. A European 1-year extension study following a 3-month study. J Rheumatol 2011, 38:1403–1412.
- Chappell AS, Littlejohn G, Kajdasz DK, Scheinberg M, D'Souza DN, Moldofsky H: A 1-year safety and efficacy study of duloxetine in patients with fibromyalgia. Clin J Pain 2009, 25:365–375.
- Mease PJ, Russell IJ, Kajdasz DK, Wiltse CG, Detke MJ, Wohlreich MM, Walker DJ, Chappell AS: Long-term safety, tolerability, and efficacy of duloxetine in the treatment of fibromyalgia. Semin Arthritis Rheum 2010. 39:454–464.
- Goldenberg DL, Clauw DJ, Palmer RH, Mease P, Chen W, Gendreau RM: Durability of therapeutic response to milnacipran treatment for fibromyalgia. Results of a randomized, double-blind, monotherapy 6-month extension study. *Pain Med* 2010, 11:180–194.
- Hauser W, Thieme K, Turk DC: Guidelines on the management of fibromyalgia syndrome—a systematic review. Eur J Pain 2010, 14:5–10.
- Hauser W, Petzke F, Uceyler N, Sommer C: Comparative efficacy and acceptability of amitriptyline, duloxetine and milnacipran in fibromyalgia syndrome: a systematic review with meta-analysis. Rheumatology (Oxford) 2011. 50:532–543.
- Nishishinya B, Urrutia G, Walitt B, Rodriguez A, Bonfill X, Alegre C, Darko G: Amitriptyline in the treatment of fibromyalgia: a systematic review of its efficacy. Rheumatology (Oxford) 2008, 47:1741–1746.
- 21. Hauser W, Petzke F, Sommer C: Comparative efficacy and harms of duloxetine, milnacipran, and pregabalin in fibromyalgia syndrome. *J Pain* 2007, 11:505–521.
- Hauser W, Urrutia G, Tort S, Uceyler N, Walitt B: Serotonin and noradrenaline reuptake inhibitors (SNRIs) for fibromyalgia syndrome. Cochrane Database Syst Rev 2013, 1:CD010292.
- Walitt B, Fitzcharles MA, Hassett AL, Katz RS, Hauser W, Wolfe F: The longitudinal outcome of fibromyalgia: a study of 1555 patients. J Rheumatol 2011, 38:2238–2246.
- Xyrem® (sodium oxybate) oral solution US prescribing information: Jazz Pharmaceuticals, Inc., Palo Alto, CA; 2005. http://www.xyrem.com/images/ XYREM\_Pl.pdf.
- Xyrem<sup>®</sup> (sodium oxybate) 500 mg/mL oral solution: European Union Summary of Product Characteristics; 2005. http://ec.europa.eu/health/documents/community-register/2005/2005101310028/anx\_10028\_en.pdf.
- Xyrem® (sodium oxybate) oral solution: Canadian Product Monograph, Valeant Canada Ltd.; 2009. http://webprod5.hc-sc.gc.ca/dpd-bdpp/dispatch-repartition.do?lang=eng.

- Black J, Pardi D, Hornfeldt CS, Inhaber N: The nightly administration of sodium oxybate results in significant reduction in the nocturnal sleep disruption of patients with narcolepsy. Sleep Med 2009, 10:829–835.
- Black J, Pardi D, Hornfeldt CS, Inhaber N: The nightly use of sodium oxybate is associated with a reduction in nocturnal sleep disruption: a double-blind, placebo-controlled study in patients with narcolepsy. J Clin Sleep Med 2010, 6:596–602.
- Moldofsky H, Inhaber NH, Guinta DR, Alvarez-Horine SB: Effects of sodium oxybate on sleep physiology and sleep/wake-related symptoms in patients with fibromyalgia syndrome: a double-blind, randomized, placebo-controlled study. J Rheumatol 2010, 37:2156–2166.
- Russell IJ, Perkins AT, Michalek JE, Oxybate SXB-26 Fibromyalgia Syndrome Study Group: Sodium oxybate relieves pain and improves function in fibromyalgia syndrome: a randomized, double-blind, placebo-controlled, multicenter clinical trial. Arthritis Rheum 2009, 60:299–309.
- Choy E, Alegre C, Sarzi-Puttini P, van Seventer R, Wang YG, Guinta D, Lai C, Bennett R, Sodium Oxybate in Fibromyalgia 06–009 Study Group: The effects of sodium oxybate on sleep disturbance, fatigue, and functioning in fibromyalgia: results from a phase 3, randomized, double-blind, placebo-controlled international trial [abstract]. *Ann Rheum Dis* 2010, 69:449.
- Russell IJ, Holman AJ, Swick TJ, Alvarez-Horine S, Wang YG, Guinta D, Sodium Oxybate 06–008 FM Study Group: Sodium oxybate reduces pain, fatigue, and sleep disturbance and improves functionality in fibromyalgia: results from a 14-week, randomized, double-blind, placebo-controlled study. Pain 2011, 152:1007–1017.
- Spaeth M, Bennett RM, Benson BA, Wang YG, Lai C, Choy EH: Sodium oxybate therapy provides multidimensional improvement in fibromyalgia: results of an international phase 3 trial. Ann Rheum Dis 2012, 71:935–942.
- 34. Dworkin RH, Turk DC, Farrar JT, Haythornthwaite JA, Jensen MP, Katz NP, Kerns RD, Stucki G, Allen RR, Bellamy N, Carr DB, Chandler J, Cowan P, Dionne R, Galer BS, Hertz S, Jadad AR, Kramer LD, Manning DC, Martin S, McCormick CG, McDermott MP, McGrath P, Quessy S, Rappaport BA, Robbins W, Robinson JP, Rothman M, Royal MA, Simon L, et al: IMMPACT: Core outcome measures for chronic pain clinical trials: IMMPACT recommendations. Pain 2005, 113:9–19.
- Bennett RM, Bushmakin AG, Cappelleri JC, Zlateva G, Sadosky AB: Minimal clinically important difference in the fibromyalgia impact questionnaire. J Rheumatol 2009, 36:1304–1311.
- Sheehan DV, Lecrubier Y, Sheehan KH, Amorim P, Janavs J, Weiller E, Hergueta T, Baker R, Dunbar GC: The Mini-International Neuropsychiatric Interview (M.I.N.I.): the development and validation of a structured diagnostic psychiatric interview for DSM-IV and ICD-10. J Clin Psychiatry 1998, 59:22–33.
- 37. Beck A, Steer RA, Brown GK: *BDI-II: Beck Depression Inventory Manual –* (2nd Edition). San Antonio: The Psychological Corporation, Harcourt Brace & Company; 1996.
- Burckhardt CS, Clark SR, Bennett RM: The fibromyalgia impact questionnaire: development and validation. J Rheumatol 1991, 18:728–733.
- Guy W: ECDEU Assessment Manual for Psychopharmacology, Revised. US Department of Health, Education, and Welfare publication (ADM 76–338). Rockville, MD: National Institute of Mental Health; 1976.
- Ware JE Jr, Sherbourne CD: The MOS 36-item short-form health survey (SF-36). I. Conceptual framework and item selection. Med Care 1992, 30:473–483
- Weaver TE, Laizner AM, Evans LK, Maislin G, Chugh DK, Lyon K, Smith PL, Schwartz AR, Redline S, Pack AI, Dinges DF: An instrument to measure functional status outcomes for disorders of excessive sleepiness. Sleep 1997, 20:835–843.
- Carter LP, Pardi D, Gorsline J, Griffiths RR: Illicit gammahydroxybutyrate (GHB) and pharmaceutical sodium oxybate (Xyrem): differences in characteristics and misuse. *Drug Alcohol Depend* 2009, 104:1–10.
- Burckhardt CS, O'Reilly CA, Wiens AN, Clark SR, Campbell SM, Bennett RM: Assessing depression in fibromyalgia patients. Arthritis Care Res 1994, 7:35–39.
- Kassam A, Patten SB: Major depression, fibromyalgia and labour force participation: a population-based cross-sectional study. BMC Musculoskelet Disord 2006, 7:4.
- Dreyer L, Kendall S, Danneskiold-Samsøe B, Bartels EM, Bliddal H: Mortality in a cohort of Danish patients with fibromyalgia: increased frequency of suicide. Arthritis Rheum 2010, 62:3101–3108.

- Calandre EP, Vilchez JS, Molina-Barea R, Tovar MI, Garcia-Leiva JM, Hidalgo J, Rodriguez-Lopez CM, Rico-Villademoros F: Suicide attempts and risk of suicide in patients with fibromyalgia: a survey in Spanish patients. Rheumatology (Oxford) 2011, 50:1889–1893.
- Wolfe F, Hassett AL, Walitt B, Michaud K: Mortality in fibromyalgia: a study of 8,186 patients over thirty-five years. Arthritis Care Res (Hoboken) 2011, 63:94–101.
- 48. Husain AM, Ristanovic RK, Bogan RK: Weight loss in narcolepsy patients treated with sodium oxybate. Sleep Med 2009, 10:661–663.
- 49. BMI Classification. [http://apps.who.int/bmi/index.jsp?introPage=intro 3.html]
- Farrar JT, Pritchett YL, Robinson M, Prakash A, Chappell A: The clinical importance of changes in the 0 to 10 numeric rating scale for worst, least, and average pain intensity: analyses of data from clinical trials of duloxetine in pain disorders. J Pain 2010, 11:109–118.
- Arnold LM, Gendreau RM, Palmer RH, Gendreau JF, Wang Y: Efficacy and safety of milnacipran 100 mg/day in patients with fibromyalgia: results of a randomized, double-blind, placebo-controlled trial. Arthritis Rheum 2010. 62:2745–2756.
- Branco JC, Zachrisson O, Perrot S, Mainguy Y, Multinational Coordinator Study Group: A European multicenter randomized double-blind placebo-controlled monotherapy clinical trial of milnacipran in treatment of fibromyalgia. J Rheumatol 2010, 37:851–859.
- Clauw DJ, Mease P, Palmer RH, Gendreau RM, Wang Y: Milnacipran for the treatment of fibromyalgia in adults: a 15-week, multicenter, randomized, double-blind, placebo-controlled, multiple-dose clinical trial. Clin Ther 2008, 30:1988–2004.
- Geisser ME, Palmer RH, Gendreau RM, Wang Y, Clauw DJ: A pooled analysis
  of two randomized, double-blind, placebo-controlled trials of milnacipran
  monotherapy in the treatment of fibromyalgia. Pain Pract 2011, 11:120–131.
- Mease PJ, Clauw DJ, Gendreau RM, Rao SG, Kranzler J, Chen W, Palmer RH: The efficacy and safety of milnacipran for treatment of fibromyalgia. A randomized, double-blind, placebo-controlled trial. J Rheumatol 2009, 36:398–409.

#### doi:10.1186/ar4375

Cite this article as: Spaeth *et al.*: Long-term tolerability and maintenance of therapeutic response to sodium oxybate in an open-label extension study in patients with fibromyalgia. *Arthritis Research & Therapy* 2013 15:R185.

# Submit your next manuscript to BioMed Central and take full advantage of:

- Convenient online submission
- Thorough peer review
- No space constraints or color figure charges
- Immediate publication on acceptance
- Inclusion in PubMed, CAS, Scopus and Google Scholar
- Research which is freely available for redistribution

Submit your manuscript at www.biomedcentral.com/submit

